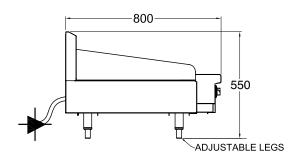


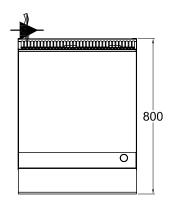
800 SERIES GRIDDLE PLATE

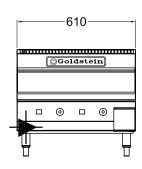
12 mm plate

GPEDB24 - Electric

- · I2 mm thick Smooth Mild Steel Plate maximizes heat transfer to food
- · Stainless Steel fascia and sides, spill zone and grease can for ease of cleaning
- Thermostat control
- · Front grease trough, generous chute and catcher







GPEDB24

SPECIFICATIONS

Dimensions (WxDxH)	610 x 800 x 550 mm
Plate size (WxDxH)	610 x 520 x 12 mm
Electric connection	3 phase, 415V + N + E

→ 3 phase, 4I5V+N+E

Rating	I2 kW
Weight	50 kg
Packed	0.3 m ³

Australia's premier food service equipment manufacturer











